



Ca-01-KitC Specification

Version V1.0 Copyright ©2020 Ai-Thinker Technology



Disclaimer and copyright notice

The information in this article, including the URL address for reference, is subject to change without notice.

The document is provided "as is" without any guarantee responsibility, including any guarantee for merchantability, suitability for a specific purpose, or non-infringement, and any guarantee mentioned elsewhere in any proposal, specification or sample. This document does not take any responsibility, including the responsibility for infringement of any patent rights caused by the use of the information in this document. This document does not grant any permission to use intellectual property rights by estoppel or other means, whether express permission or implied permission.

The test data obtained in the article are all obtained from Ai-Thinker's laboratory test, and the actual results may vary slightly.

All brand names, trademarks and registered trademarks mentioned in this article are the property of their respective owners, and it is hereby declared.

The final interpretation right belongs to Shenzhen Ai-Thinker Technology Co., Ltd.

Note

Due to product version upgrades or other reasons, the contents of this manual may be changed. Shenzhen Ai-Thinker Technology Co., Ltd. reserves the right to modify the contents of this manual without any notice or prompt. This manual is only used as a guide. Shenzhen Ai-Thinker Technology Co., Ltd. makes every effort to provide accurate information in this manual. However, Shenzhen Ai-Thinker Technology Co., Ltd. does not guarantee that the contents of the manual are completely free of errors. All statements and information in this manual and the suggestion does not constitute any express or implied guarantee.



Document development/revision/abolishment resume

Version	Date	Developed/revised content	Make	Verify
V1.0	2021.02.08	First developed	Chaomei Den	Ning Guang



— Overview

Ca-01-KitC is an All Netcom Cat.1 module with Mini-PCIe interface launched by Essence. The chip solution adopts the UIS8910 platform of Unigroup Zhanrui, supports LTE 3GPP Rel.13 technology, can adapt to different operators and products, and ensures the maximum flexibility of product design.

Ca-01-KitC supports a variety of development methods, such as USB Internet access, standard AT, Lua script secondary development, etc., and can provide professional and timely online technical support.

Ca-01-KitC has built-in rich network protocols, integrates multiple industry standard interfaces, and supports multiple drivers and software functions (such as Windows XP, Windows Vista, Windows 7/8/8.1/10, Linux, Android and other operating systems USB driver, etc.), which greatly expands its application range in the M2M field, such as CPE, routers, data cards, tablet computers, vehicles, security, and industrial-grade PDAs.

Advantages

FOTA upgrade (support Luat cloud background, custom background);

Comprehensive coverage of various network standards;

Standard MiNi PCIe packaged modules provide maximum convenience for customers to design and use; Support a variety of drivers and software functions (such as USB drivers under Windows, Linux, Android and other operating systems, etc.);

Support the secondary development of AT and Lua;

Parameters

List 1 Main parameter description

Model	Ca-01-KitC
Package	Standard MiNi-PCle
Size	51mm * 30mm * 3.3mm (±0.2mm)
Frequency range	LTE-TDD:B34/B38/B39/B40/B41 LTE-FDD:B1/B3/B5/B8
	LTE-TDD:
	Upstream and downstream ratio 2
	Maximum 8Mbps (DL)/Maximum 2Mbps (UL)
Data	Upstream and downstream ratio 1
	Maximum 6Mbps (DL)/Maximum 4Mbps (UL)
	LTE-FDD:
	Maximum 10Mbps (DL)/Maximum 5Mbps (UL)




	ed of Nice Specification VI.
Output Power	LTE-TDD: Class3(23dBm+1/-3dB)
Juiput Power	LTE-FDD: Class3(23dBm+-2dB)
	FDD B1: -99dBm (10M)
	FDD B3: -98dBm (10M)
	FDD B5: -99dBm (10M)
Possiving	FDD B8: -99dBm (10M)
Receiving sensitivity	TDD B34: -98dBm (10M)
	TDD B38: -98dBm (10M)
	TDD B39: -98dBm (10M)
	TDD B40: -98dBm (10M)
	TDD B41: -98dBm (10M)
Power	20uA @Shutdown
consumption	3mA @sleep, typical
Working	-40 ℃ ~ 85 ℃
temperature	-40 C 85 C
Storage	
environment	-40 °C ~ 125 °C , < 90%RH
Davier sumply	Power supply voltage: 3.3V~4.3V, typical value 3.8V, current
Power supply	recommendation is greater than 2A
	1 USB 2.0 high-speed interface (up to 480Mbps)
	1.8V/3.0V (U) SIM card interface
	NETLIGHT interface
Interface	(NET_STATUS and NET_MODE)
interrace	2 UART interfaces
	RESET (active high)
	PWR (active high at boot)
	2 ADC interfaces
	USB driver:
	Windows7/8.1/10
	Linux/Android
Software	RNDIS driver:
features	Windows 7/8/8.1/10
	Linux/Android
	ECM driver:
	Linux/Android



	Protocol stack:
	TCP/UDP/PPP/FTP/HTTP/NITZ/CMUX/NDIS/NTP/
	HTTPS/PING/FTPS/FILE/TLS support for TCP/UDP/HTTP/FTP
Antenna	IPEX port

二、Dimension





三、PIN definition

Ca-01-KitC has 52 ports in total, as shown in the pin diagram, see pin function definition table for pin function definition

Ca-01-KitC Development board pin function definition table

PIN No.	MiNi PCIe PIN definition	I/O attributes	Description
1	WAKEUP_OUT	0	Wake up AP
2	VCC_IN	Р	Module main power supply VBAT3.3V-4.3V, typical value 3.8V



			ed of Rice Specification V1.0
3	UART2_RXD	I	Module data reception
4	GND	Р	GND
5	UART2-TXD	О	Module sending number
6	NC	NC	NC
7	NC	NC	NC
8	USIM_VDD	Р	USIM card power supply
9	GND	Р	GND
10	USIM_DATA	1/0	USIM card data
11	1.8V	РО	Output 1.8V
12	USIM_CLK	0	USIM card clock line
13	NC	NC	NC
14	USIM_RST_N	0	USIM card reset line
15	GND	Р	GND
16	USIM_CD	I	USIM card presence detection
17	NC	NC	NC
18	GND	Р	GND
	WAKEUP_MOD ULE	I	Pull down the wake-up module
20	LCD_BST	ı	Flight mode control pin, low level enters flight mode, high level exits flight mode, no need to float
21	GND	Р	GND
22	MINI_RESET_N	ı	Module reset, active high, reset the module by pulling the pin high for more than 1s



			ed of Rice Specification V1.0
23	UART1_RXD	ı	Module receives data
24	VCC_IN	Р	Module main power supply VBAT3.3V-4.3V, typical value 3.8V
25	UART1_CTS	1	DTE request to send data to the module
26	GND	Р	GND
27	GND	Р	GND
28	UART1_RTS	0	Module clear data transmission
29	GND	Р	GND
30	NC	NC	NC
31	UART1_TXD	0	Module sends data
32	WAKEUP_OUT	0	Wake up AP
33	MINI_PWRKEY	I	The module is turned on/off, the module is turned on when the pin is pulled up for more than 1.5s in the off state, and the module is turned off when the pin is pulled up for more than 1.5s in the on state
34	GND	Р	GND
35	GND	Р	GND
36	USB_DM	10	USB differential data negative
37	GND	Р	GND
38	USB_DP	10	USB differential data positive
39	VCC_IN	Р	Module main power supply VBAT3.3V-4.3V, typical value 3.8V
40	GND	Р	GND



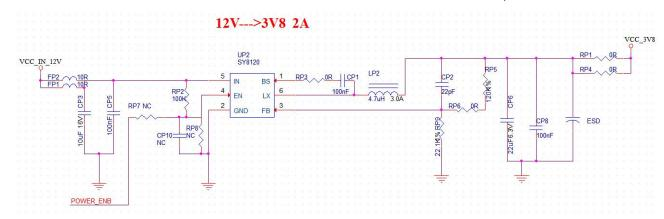
41	VCC_IN	Р	Module main power supply VBAT3.3V-4.3V, typical value 3.8V
42	NET_MODE	0	Network status indication
43	GND	P	GND
44	NC	NC	NC
45	ADC2	I	Analog-to-digital converter, input range 0-1.25V, ADC resolution 12bits, no need to float.
46	NC	NC	NC
47	ADC3	I	Analog-to-digital converter, input range 0-1.25V, ADC resolution 12bits, no need to float.
48	NC	NC	NC
49	NC	NC	NC
50	GND	P	GND
51	NC	NC	NC
52	VCC_IN	P	Module main power supply VBAT3.3V-4.3V, typical value 3.8V

四、Application guide

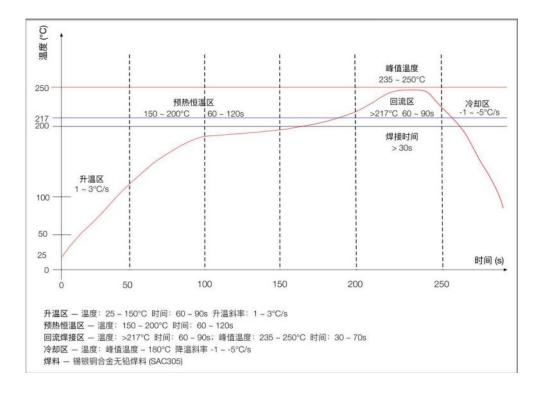
1. Power supply

- (1) The recommended voltage is 3.8V and the peak current is above 2A.
- (2) DIt is recommended to reserve the position of the dynamic response capacitor for the DC-DC power supply circuit to optimize the output ripple when the load changes greatly.
 - (3) \ It is recommended to add ESD devices to the 3.8V power interface.





五、Reflow soldering curve



六、Packaging

The packaging of Ca-01-KitC is electrostatic bag packaging.



七. Contact us

Official website: https://www.ai-thinker.com

Development docs: http://docs.ai-thinker.com

Official forum: http://bbs.ai-thinker.com

Buy sample: https://ai-thinker.en.alibaba.com

Business: sales@aithinker.com

Technical support: support@aithinker.com

Company address: 408-410, Block C, Huafeng Smart Innovation Port, Gushu 2nd Road, Xixiang, Baoan

District, Shenzhen

Tel: 0755-29162996

